



Outlook for U.S. LNG Exports and Implications for Europe

Paul Bernstein

NERA Economic Consulting

EPRG Winter Seminar

13 December 2013 Cambridge, UK

Insight in Economics™

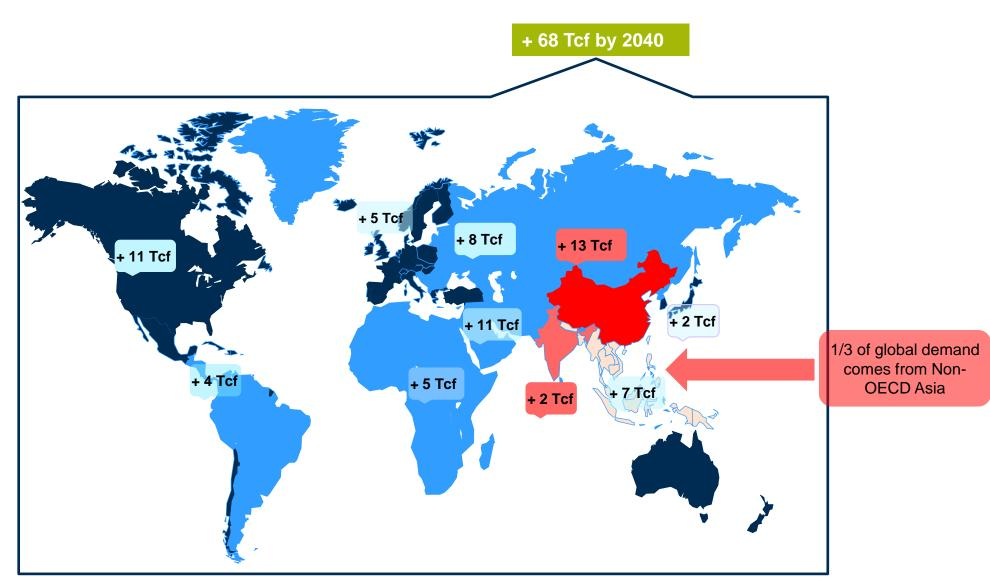




- Overview of the global natural gas market
- Why such interest in U.S. LNG exports?
- NERA Study for U.S. Department of Energy (DOE) on economic impacts of U.S. LNG exports
 - Key assumptions
 - Scenarios design
 - NERA's N_{ew} ERA and GNGM models
 - Results and implications
- How robust are results and insights with new forecasts?
- What are the potential impacts of shale gas for Europe?

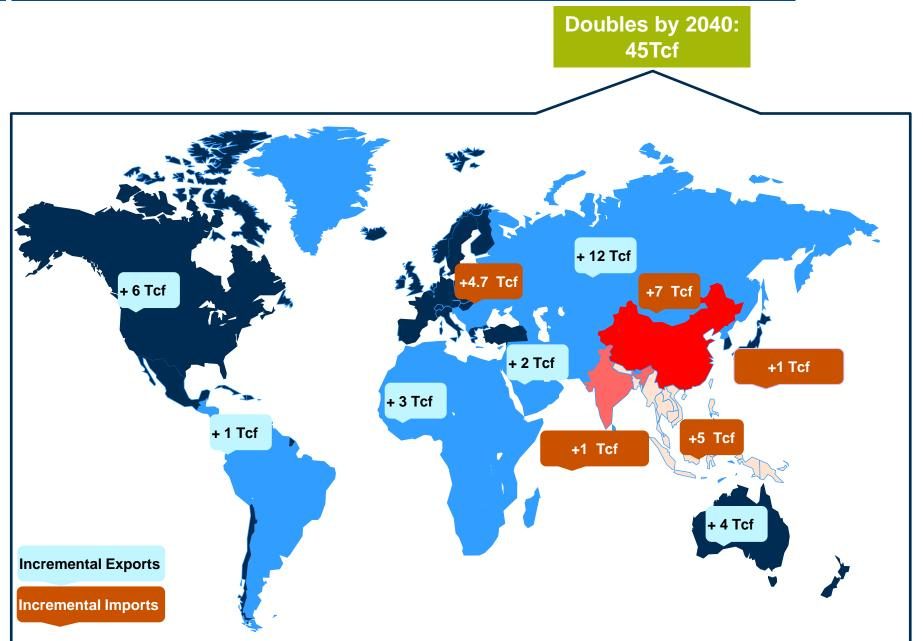
World Demand For Natural Gas Will Continue To Expand





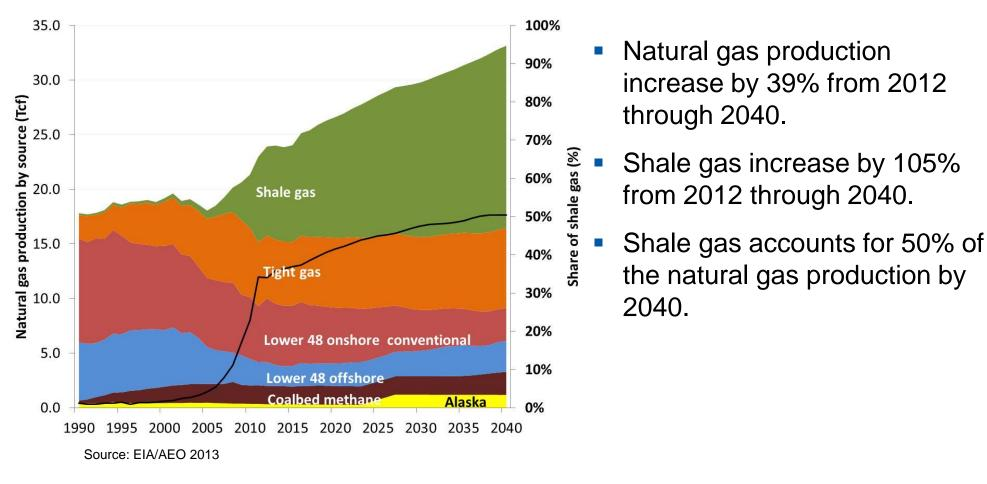
Global Net Trade In Natural Gas Continues To Expand





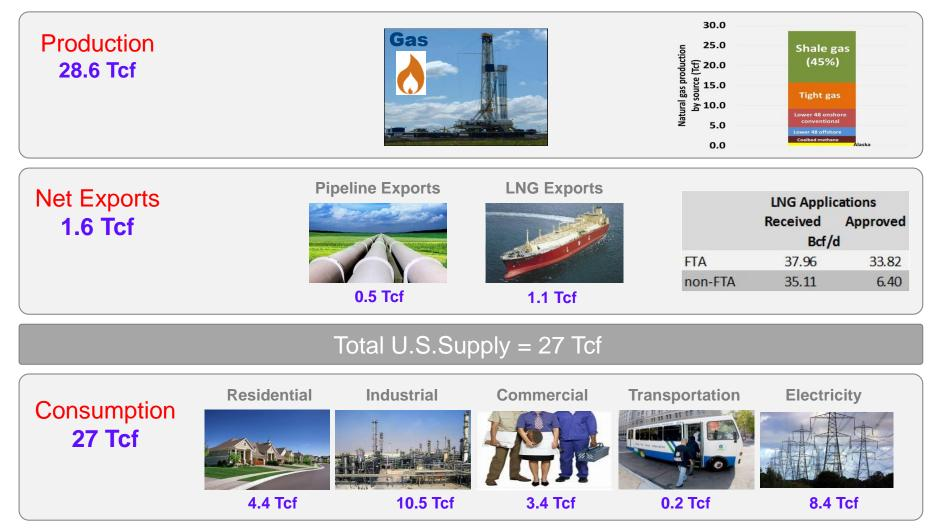
U.S. Shale Gas Production Will Continue To Grow





Implications of Shale Gas Boom – Where Will All This Gas Go?

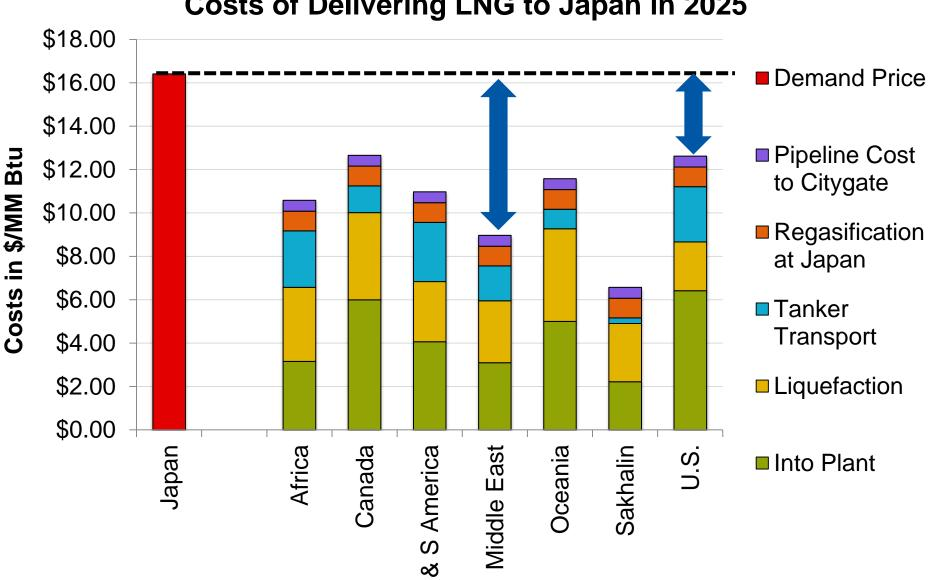




Source: EIA/AEO 2013 for year 2025

U.S. LNG Interests Driven by Potential Profits





 \mathbf{O}

Costs of Delivering LNG to Japan in 2025

Exports to Most Countries Must Be Approved by DOE



- Under the Natural Gas Act
 - Exports to countries with a Free Trade
 <u>Agreement</u> (FTA) covering natural gas must
 be approved "without delay"
 - Includes Canada, some Latin American and Caribbean countries, and South Korea
 - Exports to countries <u>without a FTA</u> must be approved by DOE unless found to be contrary to the public interest

DOE Commissioned NERA to Analyze Economic Impacts of LNG Exports



- NERA built on an earlier EIA Study in which:
 - LNG export levels were specified by DOE/FE
 - Used the AEO 2011 National Energy Modeling System ("NEMS").
 - Determined changes in U.S. natural gas supply, demand and prices
- What the NERA study added
 - International natural gas market factors that influence export volumes and the prices at which they can be sold
 - Macroeconomic impacts on the U.S. economy from LNG export expansion
- DOE released NERA study in December 2012 for comment and to be made part of the docket in each subsequent proceeding
 - Over 180,000 comments received
 - Response to comments in decision authorizing *Freeport* project in May 2013

NERA Modeled Dynamics of Domestic and International Natural Gas Markets



Global Natural Gas Model

A 12 region model of world natural gas supply and demand with capacity constraints on LNG and pipeline exports

LNG Exports

U.S. Exports and Wellhead Prices

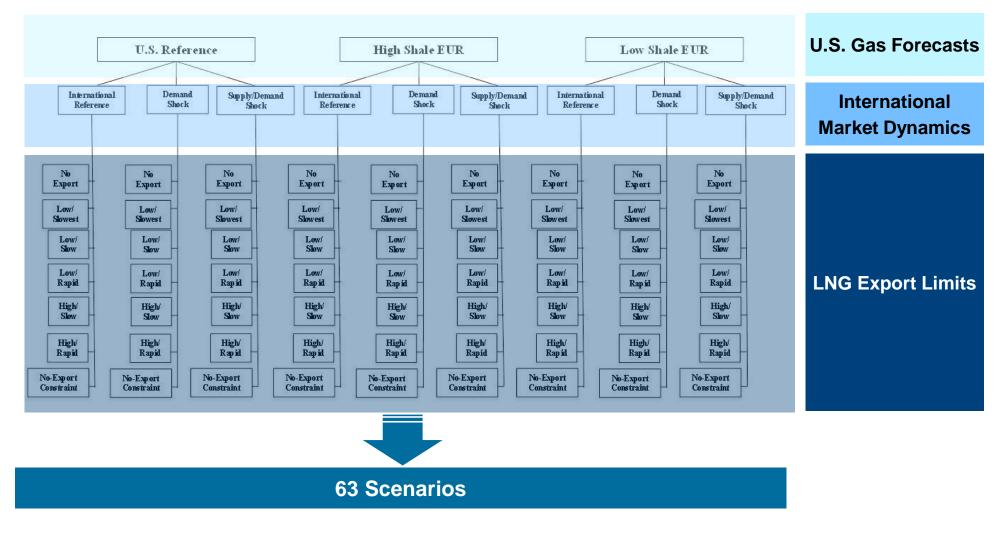
N_{ew}**ERA Model**

A dynamic general equilibrium model of the U.S. economy with 5 energy sectors & 7 industrial sectors

Macroeconomic Impacts

(welfare, GDP, income components, sectoral impacts (incl. energy)

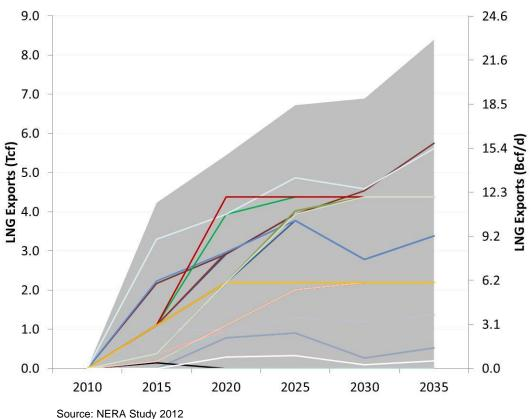
Dimensions of the Natural Gas Market Dynamics in the Modeling Framework



NFRA

ECONOMIC CONSULTING

LNG Exports Are Subject to Major Uncertainties



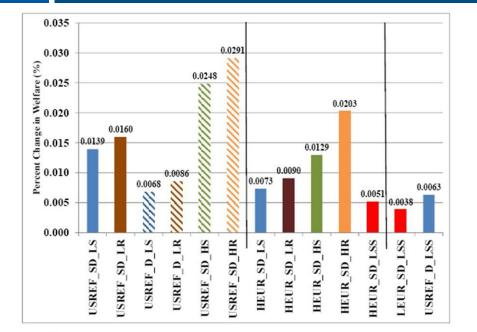
 Under the most favorable conditions, US LNG Exports could grow to 22 Bcf/d (~ 8 tcf) by 2035.

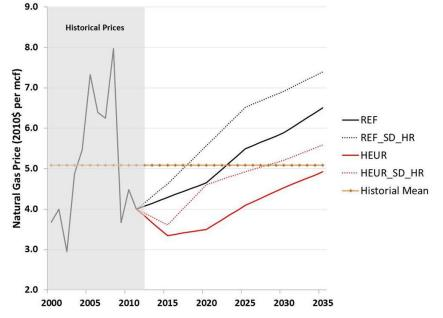
NFRA

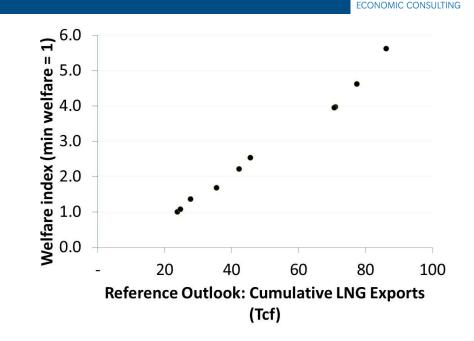
ECONOMIC CONSULTING

- The range of LNG exports depends upon
 - How demand for natural gas will evolve in Far East (in particular China) and South America.
 - LNG capacity additions in rest of the world.
 - How fast natural gas resource is developed.
 - How policies related to natural gas extraction hinder or support its growth.
 - Whether US can maintain first mover advantage vis-à-vis other global players.
 - How rapidly LNG capacity can be built without straining the capacity of engineering support systems and infrastructure.

Key Findings From the NERA Study



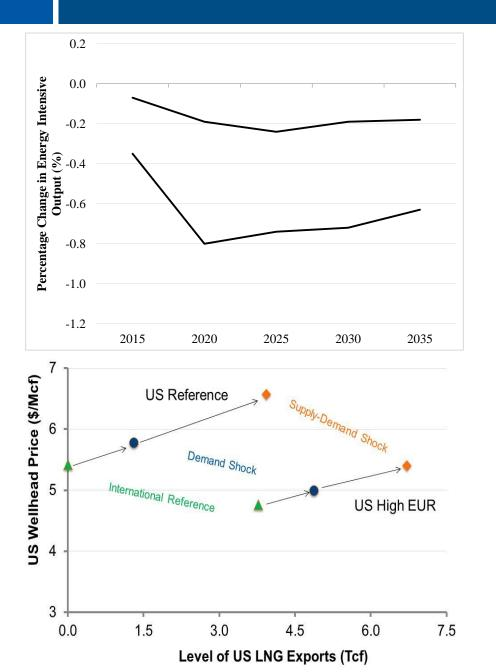


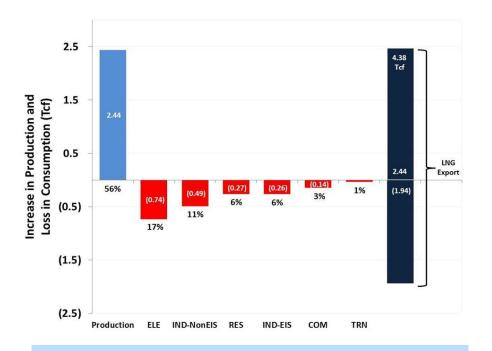


NFRA

- Across all scenarios, the U.S. was projected to gain net economic benefits from allowing LNG exports.
- Net economic benefits increased as the level of LNG exports increased.
- Natural gas price increases attributable to LNG exports remain in a relatively narrow range across the entire range of scenarios.

Key Findings From the NERA Study





NERA ECONOMIC CONSULTING

- LNG exports are likely to have a relatively small impact on the manufacturing sector.
- LNG exports are supported by a combination of increased U.S. production and reduced demand mostly in power generation.
- LNG export levels depend upon market uncertainties.

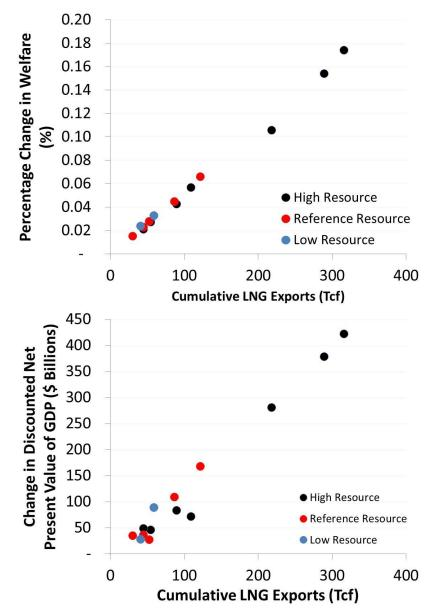
Why Is Any of This Controversial?



- Conclusions about net benefits of trade
 - Do not depend on the energy intensity or growth rate of manufacturing
 - Do not depend on the natural gas baseline forecast
 - Do not depend on the level of industry detail
 - Do not even depend on the level of exports that comes out of letting supply and demand work

Overview of Results Under Updated Forecasts

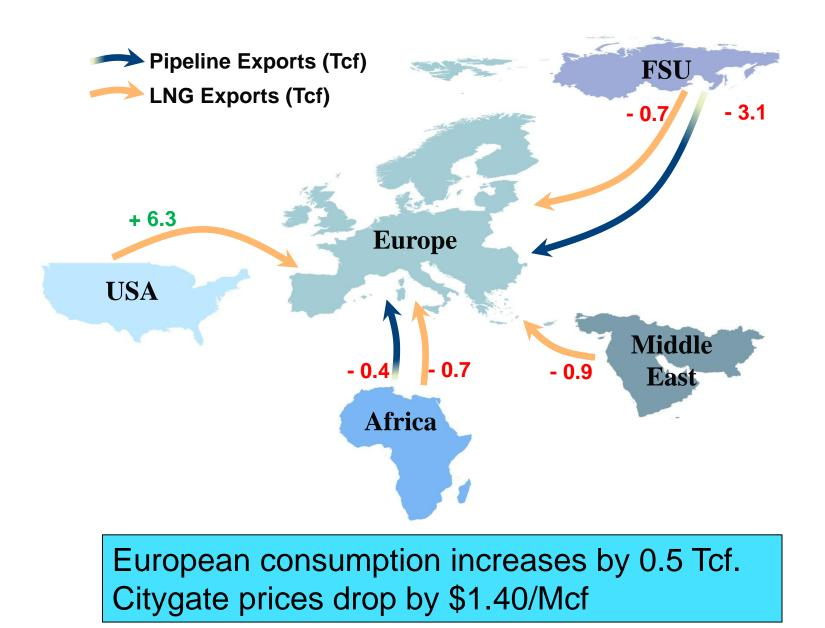




- NERA is finishing a new study with new forecasts, more detailed industrial sector, and different intensities.
- Qualitatively, overall macroeconomic results and insights are unchanged
 - Across all scenarios, there is net economic benefit to the U.S. economy by allowing LNG exports.
 - Net economic benefits increase as the level of LNG exports increases.

Effects of U.S. Shale Gas Boom on Europe





Relevance of U.S. Experience to Europe – What if Europe Develops Shale Gas?



- Because of its institutions and market structure, Europe is the most likely region to replicate the U.S. shale gas experience
- Development of shale gas in U.S. opens up questions regarding U.S. price competitiveness with other exports
- Development of shale gas in Europe opens up questions about European production costs compared to true cost of imported gas
 - How shale gas might compete with conventional gas or regions that have significant conventional gas reserves (Russia and Middle East)?
 - Will Russia lower its price or move toward competitive pricing to maintain market share?
 - Middle East will Qatar continue to restrict supplies
 - Availability of U.S. exports
 - Could development of shale gas provide Europe with bargaining power for its imports and ensure stable gas supply conditions?
- Studying these questions would help to assess the possible benefits of shale gas to the European economy





Thank you!

Paul M. Bernstein

Vice President NERA—Washington D.C. Work: +1 808 373 7161 Paul.Bernstein@nera.com

Sugandha D. Tuladhar

Senior Consultant NERA—Washington D.C. Work: +1 202 466 9206 Sugandha.Tuladhar@nera.com

> © Copyright 2012 National Economic Research Associates, Inc.

All rights reserved.





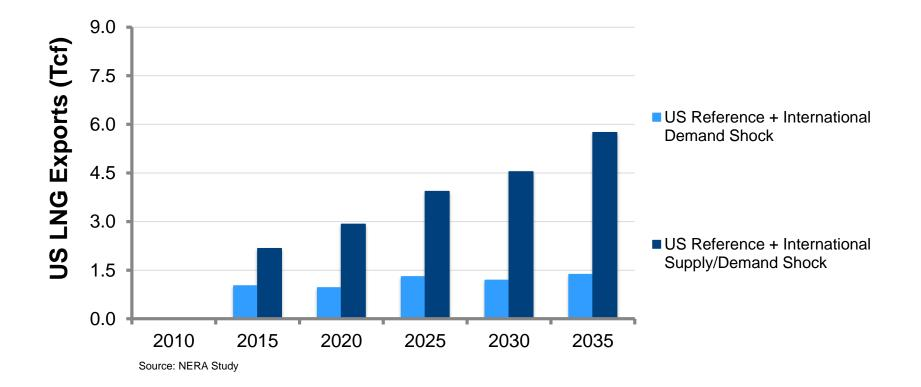
Appendix – Additional Slides

Insight in Economics[™]

Market Uncertainty: International Shocks Open Opportunity For the U.S.



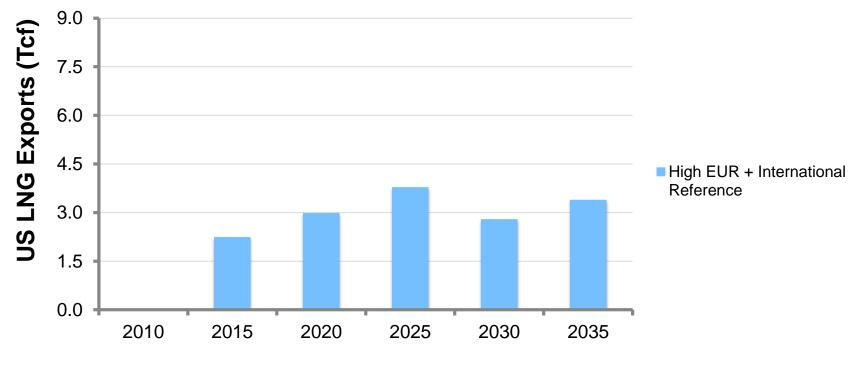
- Either greater world demand (D) or less world supply (S) creates an opportunity for U.S. lower 48 LNG to capture market share.
- If LNG exports are unrestricted, U.S. could export 1.4 to 5.8 tcf by 2035.



US Resource Base Uncertainty: Abundant Shale Gas Leads to More Exports



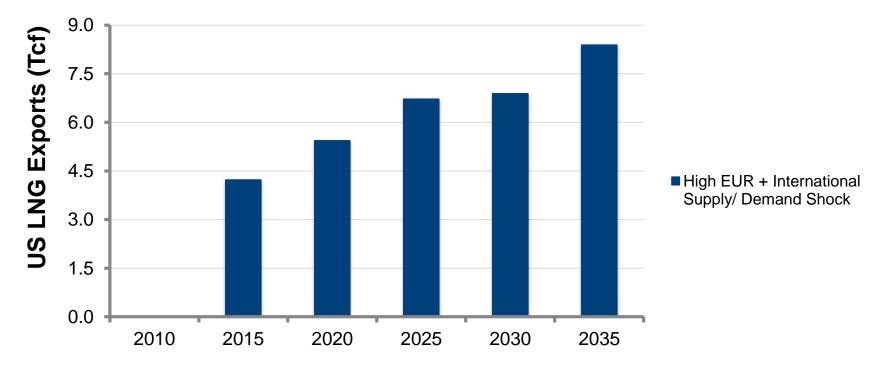
- Similarly should U.S. shale gas prove more abundant than in the Reference case then the U.S. Lower 48 would export LNG.
- If LNG exports are unrestricted and natural gas abundant, U.S. could export 3.4 tcf by 2035 with reference case global demand



Source: NERA Study

Policy Uncertainty: Export Level Rises Even More If There Is International Demand-Push or Supply-Pull

- Abundant U.S. shale gas (HEUR) and greater world demand (SD) would result in even greater U.S. LNG exports
- If LNG exports are unrestricted, U.S. could export 8.4 tcf by 2035 (2.6 tcf more than the U.S. REF case)

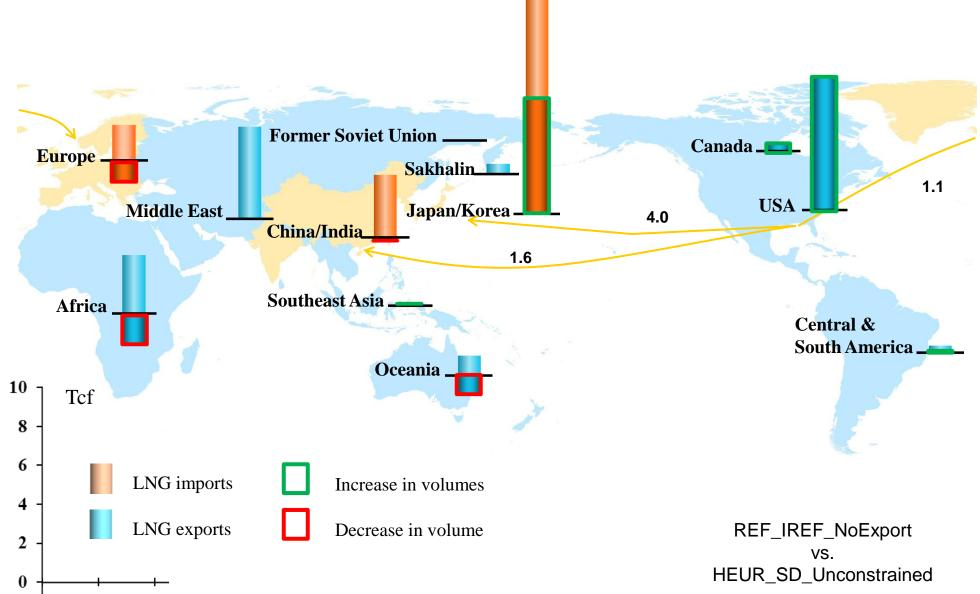


Source: NERA Study

NERA

ECONOMIC CONSULTING

Changes in Regional LNG Supply/Demand in 2025 (Tcf)



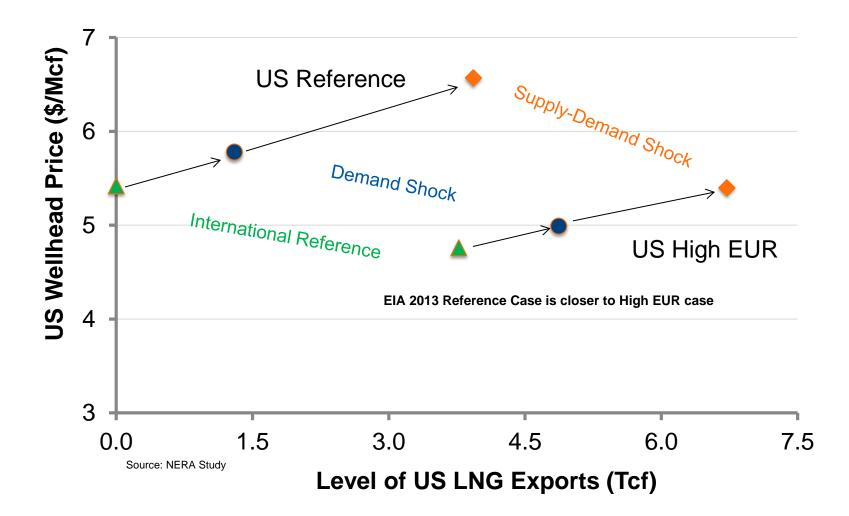
NERA

ECONOMIC CONSULTING

Natural Gas Price Uncertainty: Favorable Supply Shrinks Price Increases While Supporting More Exports



Wellhead Price vs. Export Levels in 2025



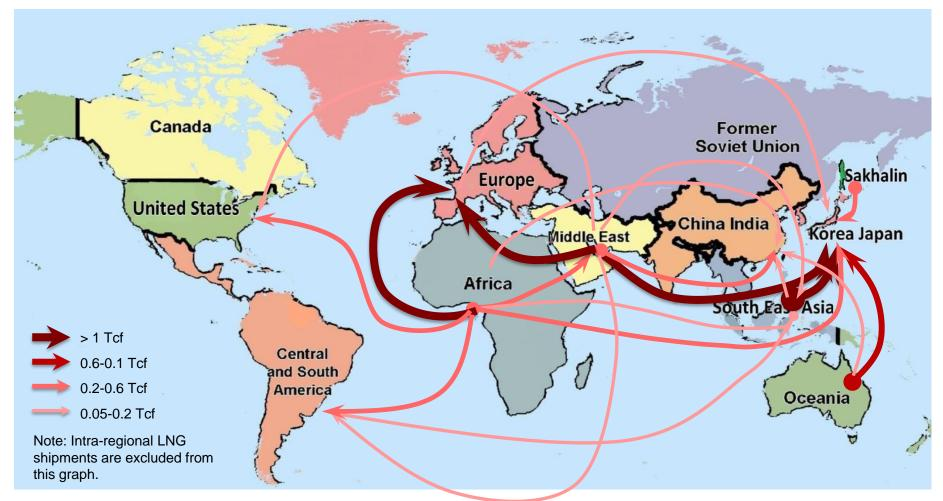
Baseline View: World Is At Balance With No LNG Exports From the U.S.



- We started with the IEO 2011 view that growth in exports from other areas will satisfy global demand with no lower 48 LNG exports
- With this view of the world, conditions are not favorable for U.S. lower 48 LNG exports to displace other projects
 - LNG from North America would not be low enough in cost displace existing or under construction projects in other parts of the world

LNG Flows in 2010





Global LNG demand 9.7 Tcf Global natural gas demand 113 Tcf

CONFIDENTIALITY

Our clients' industries are extremely competitive, and the maintenance of confidentiality with respect to our clients' plans and data is critical. NERA rigorously applies internal confidentiality practices to protect the confidentiality of all client information.

Similarly, our industry is very competitive. We view our approaches and insights as proprietary and therefore look to our clients to protect our interests in our proposals, presentations, methodologies and analytical techniques. Under no circumstances should this material be shared with any third party without the prior written consent of NERA.

© 2012 NERA Economic Consulting